

Front Garden Packages





Live in a community that celebrates the very best of urban design.

Verve was founded upon a bold and uncompromising vision. To uphold that vision, we have guidelines in place to ensure the enduring quality of the community, foster the unique lifestyle and protect the overall Verve aesthetic.

To add that special touch to your home at Verve, every purchaser receives free front landscaping*. With a focus on native plants that harmonise with the overall surroundings, there's 5 package options available for you to choose from.

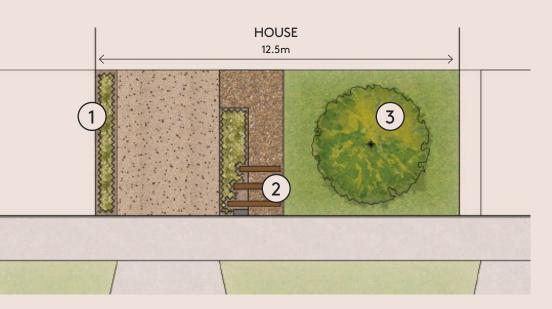
Choosing your front landscaping package:

Once you've received your COO (Certificate of Occupancy) and all builder materials have been removed from site, please follow these easy steps to coordinate the installation of your designer front garden;

- 1. Take a look at the range of garden designs included in this brochure; each one includes different layouts and plant types.
- 2. Contact your client representative from UDL Group within 30 days of receiving your Occupancy Permit to arrange your consultation: info@udlgroup.com.au.
- 3. Your UDL Group client representative will contact you to discuss and co-ordinate the installation of your selected garden. UDL Group will then take care of all the necessary processes required to finalise the design, build and planting of your designer front garden.

Coastal Design

Designer's Note: The weave of gravel path and timber sleepers everlasting and grey green rosemary set the tone. The considerate selection of material and colour in the Costal Garden makes your home closer to the ocean.



Legend



Evergreen Tree Mulched Garden Bed Hydromulched Grass

Gravel Mulch Path

Timber Sleepers

Style Precedents





creates a relaxing and laid-back ambiance, the colour mix of yellowish

- Shrub planting in mulched garden bed (1
- (2)
 - Timber sleeper with gravel mulch pathway
- (3` Lawn area with evergreen tree

Example Planting Palette



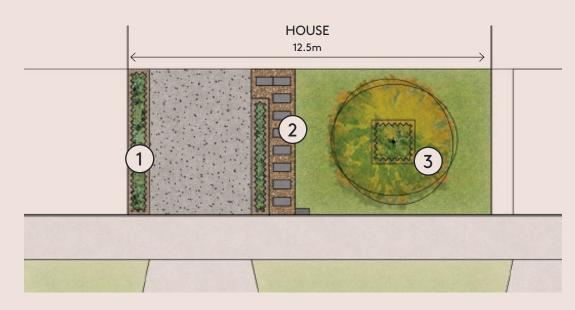






Contemporary Design

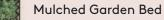
Designer's Note: The Contemporary Garden utilises simple and clean lines to define space and bring in personality. Large concrete paving and the open lawn along with the square shape of the garden bed enhance the sense of symmetry. All these elements combine to make the space appealing, tidy, and functional.



Legend



Deciduous Tree



Concrete Pavers



Hydromulched Grass

Gravel Mulch Path



Style Precedents





Shrub planting in mulched garden bed (1

Concrete pavers with gravel mulch pathway (2)

Lawn area with deciduous tree (3

Example Planting Palette



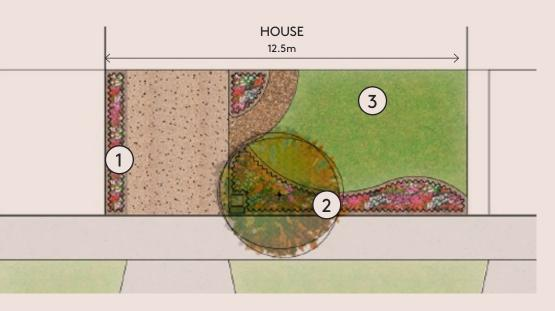






Cottage Design

Designer's Note: Cottage Garden embraces the natural and organic, with soft and sinuous curves encouraging you to stroll through the garden. The deciduous tree is underplanted with a vibrant colour mix of plants, this brings a burst of warmer tones to your garden.



Legend



Deciduous Tree Mulched Garden Bed Hydromulched Grass



Gravel Mulch Path Concrete Paver

Style Precedents



Disclaimer: Front landscape packages exclude driveways, letter boxes and fencing.

Disclaimer: Front landscape packages exclude driveways, letter boxes and fencing.

(1) (2)Mulched garden bed with deciduous tree

(3)

- Shrub planting in mulched garden bed
- - Lawn area

Example Planting Palette

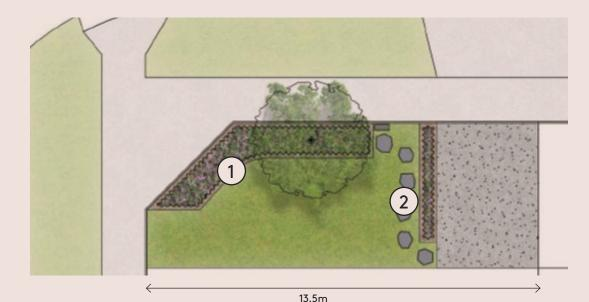






Bushland Design

Designer's Note: Bushland Garden features native planting palette that incorporates natural concrete pavers. The front evergreen tree softens the borderline view and improves privacy. Plants with gentle and strappy foliage create a soft edge between garden bed and lawn.



HOUSE

(1

(2)

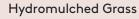
Legend



Concrete Pavers



Evergreen Tree



Mulched Garden Bed

Style Precedents





Disclaimer: Front landscape packages exclude driveways, letter boxes and fencing.

Example Planting Palette

evergreen tree





Shrub planting in mulched garden bed with

Concrete pavers embedded in lawn



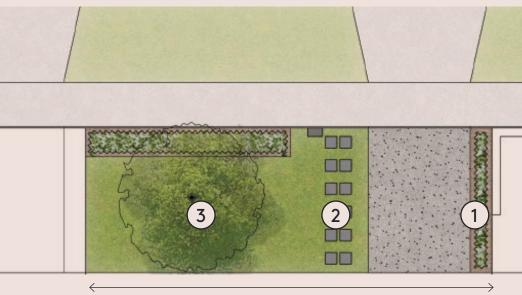






Formal Design

Designer's Note: A symmetrical arrangement of garden beds with low Japanese Box hedges and flowering borders creates a clear structure and enclosure. The central deciduous tree has an ornamental structure change through the seasons. The straight lines of concrete pavers create visual axes and bring harmony to the lawn.



Legend



Style Precedents





Disclaimer: Front landscape packages exclude driveways, letter boxes and fencing.

14.0m HOUSE

- (1)
 - Shrub planting in mulched garden bed
- (2)
 - Concrete pavers embedded in lawn
- Lawn area with deciduous tree (3)

Example Planting Palette









VERVECLYDENORTH.COM.AU



Very inspiring VerveClydeNorth.com.au

ANE.VERY (18)

Developed by Goldfields